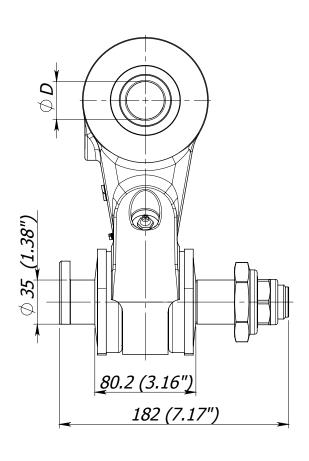
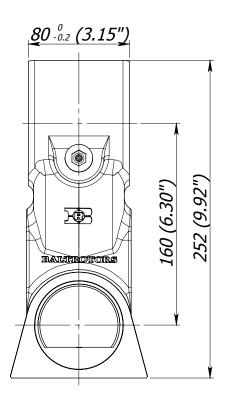
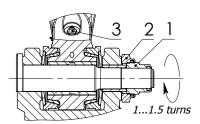
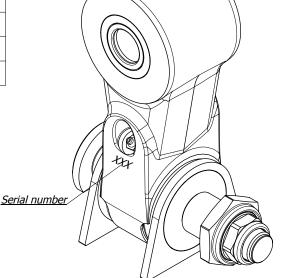
Swing damper BR 20 KSC





Link	Diameter D (mm)	Weight (kg)
BR 20 KSC/45	45 (1.77")	11.16 (24.60 lb)
BR 20 KSC/40	40 (1.57")	11.39 (25.11lb)
BR 20 KSC/35	35 (1.38")	11.50 (25.35 lb)
BR 20 KSC/30	30 (1.18")	11.65 (25.68 lb)





Instruction manual

To adjust the brake of the link, following actions have to be done:

release the lock nut (pos.2)

telease the lock hit (pos.2)
twist the adjusting nut (pos.1) until the disc spring starts to clamp
tighten the adjusting nut (pos.1) at 1...1.5 turns, that will provide braking moment of 200...250 Nm (148...185 lb ft)
tighten the lock nut (pos.2) with tightening torque 100 Nm (74 lb ft).
Greasing of lower slide bearing and brake cones is already done through lubricating nipple (pos.3). Fill grease
Starplex EP 2 until it will appear to the external surfaces.

Greasing must be repeated after every 8 working hours of the link.

NOTICE! The link is delivered ungreased. It should be well greased before taking into exploitation.



Sheet 1 of 2

Eurograb Rotators Kobaltstraat 21, 1411 AM Naarden Tel: 0031 (0) 6 53 536 381 - 0031 (0) 6 11 320 757 www.eurograb.nl info@eurograb.nl